

# The Political Economy of Place-Based Policies with a Focus on Special Economic Zones

### Clusters + Innovation Centres+ SEZ Let's find common denominator

Joanna Podgórska, Polish Agency for Enterprise Development

Warsaw | April 23-24, 2015

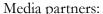
Partners:





Sponsors:





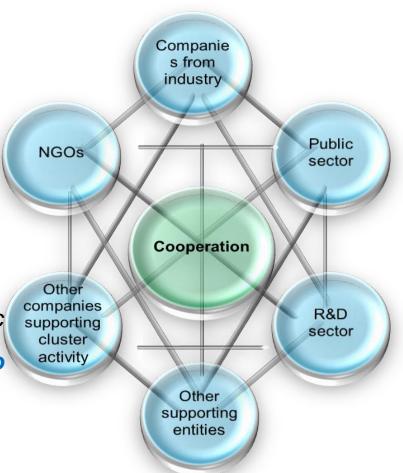






DEFINITION

geographic concentration of interrelated enterprises, highly specialized suppliers, service providers, enterprises operating in related industries and associated institutions (universities, normalization units, professional associations, supporting institutions) in specific areas, competing with one another, but also cooperating





Partners:











- cooperation, accumulation of informal networks and interactions,
- flow of knowledge, information (low transaction cost),
- internal competitiveness of entities stimulates innovativeness
   (absorption and generation of innovation) and is a driver of development,
- spatial proximity of a numerous group of independent entities, focusing on specific knowledge and qualifications, specializations, ability to find employees and business partners (subcontractors and service providers),
- attractive labor market qualified employees and graduates, attraction of new 'talents',
- locally available specialized and unique resources including knowledge, human capital and appropriate infrastructure available,
- home to joint actions/ undertakings (frequently informal and unconscious), especially between the enterprises sector, administration and the R&D sector.





Partners:







Media partners:





## Concentration Of Highly Competitive Entities POTENCIAL

#### **CLUSTERS**

ABOUT 1920 ENTITIES IN TOTAL (GROWTH BY 41%)

COMPANIES ACCOUNT FOR 81,3% OF MEMBERS (1,600)

A TOTAL OF 96,500 PEOPLE EMPLOYED (1% OF TOTAL EMPLOYMENT IN POLAND)

7% OF EMPLOYMENT GROWTH IN 2 YEARS

26,000 PEOPLE EMPLOYED IN R&D

58% OF ENTERPRISES IMPLEMENTED INNOVATIONS

51,4% OF COMPANIES PERFORM R&D

## TECHNOLOGY PARKS & INCUBATORS

1443 TENANTS/ COMPANIES

12,800 PEOPLE EMPLOYED

**ABOUT 600 INNOVATIVE PROJECTS** 

115 SPIN-OFFS&SPIN-OUTS

Based on: Polish Cluster Benchmarking 2014, PARP, Warsaw 2014 and Innovation Centres and Businness Incubators in Poland in 2014, PARP, Warsaw 2014



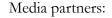








Sponsors:









**PUBLIC POLICIES** 

STRATEGIC ECONOMIC SPECIALIZATIONS Kierunki i założenia polityki klastrowej w Polsce do 2020 roku

Rekomendacje Grupy roboczej ds. polityki klastrowej

**KEY CHALLENGES** 















